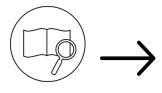




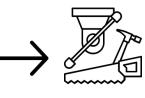
DT Knowledge Organiser Levers and Sliders Do we need clean water?

Term Spring 1











RESEARCH

DESIGN

MAKE

Safety- when using a

Stanley knife ensure you use a safety mat

and place fingers on

EVALUATE

Mechanism- where materials or components are connected to make movement.

Simple mechanisms move:



in a straight



round and round

in a curve



in a straight line, backwards and forwards



the grips. Close the knife when not in use.



Fold



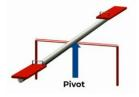
Slider - a rigid bar which can move up and

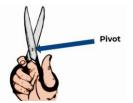
Score



Lever - a rigid bar which moves around a

pivot.





down or left to right, along a straight line.

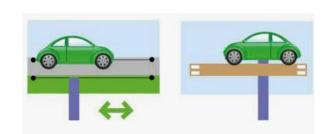




Pivot- the central point or pin which a mechanism turns or swings.

Guide or bridge - a short card strip used to keep sliders in place and control movement







Vocabulary Tier 2 Fold

Guide Cut

Movement



Vocabulary Tier 3

Lever Slider

Score **Pivot**

Mechanism

